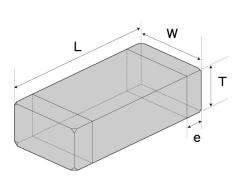
Spec Sheet

Wire-wound Chip Inductors (LB series)[LB]

LB3218T1R0M



Features

- Item Summary

1.0uH±20%, 1.075A, 1207/3218 (EIA/JIS)

- Lifecycle Stage
- Mass Production
- Standard packaging quantity (minimum)
- Taping Embossed 2000pcs

Products characteristics table

Inductance	1.0 uH ± 20 %	
Case Size (EIA/JIS)	1207/3218	
Rated Current (max)	1.075 A	
DC Resistance (max)	78 mΩ	
DC Resistance (typ)	60 mΩ	
LQ Measuring Frequency	7.96 MHz	
Self Resonant Frequency (min)	100 MHz	
Operating Temp. Range	-40 to +105 ℃ (Including-self-generated heat)	
Temperature characteristic (Inductance change)	± 25 %	
RoHS2 Compliance (10 subst.)	Yes	
REACH Compliance (173 subst.)	Yes	
Halogen Free	Yes	
Soldering	Reflow	

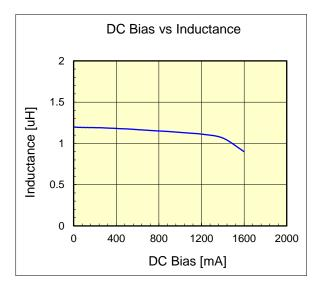
External Dimensions

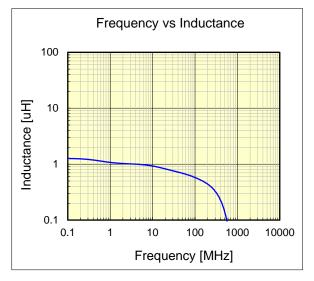
Dimension L	3.2 ±0.2 mm
Dimension W	1.8 ±0.2 mm
Dimension T	1.8 ±0.2 mm
Dimension e	0.6 ±0.2 mm

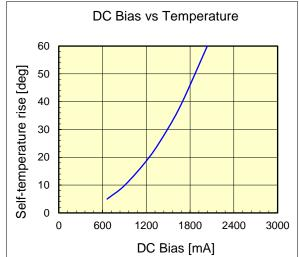
The data is reference only. Electrical characteristics vary depending on environment or measurement condition. TAIYO YUDEN reserves the right to make change to the Date at any time without notice. Before making final selection, please check product specification.

Wire-wound Chip Inductors (LB series)

	Dimension	unit : mm	unit : inch
LB3218T1R0M	Length :	3.2 +/-0.2	(0.126 +/- 0.008)
	Width :	1.8 +/-0.2	(0.071 +/- 0.008)
	Height :	1.8 +/-0.2	(0.071 +/- 0.008)
	Inductance : DC Resistance : Rated Current : Rated current t	1,075 mA typical : 10% reduction	







The data is reference only. Electrical characteristics vary depending on environment or measurement condition. TAIYO YUDEN reserves the right to make change to the data at any time without notice. Before making final selection, please check product specification.